

NPI-19 Series Digital Pressure Sensor I²C



Applications

- Level control
- Tank level measurement
- Corrosive fluids and gas measurement
- Barometric pressure measurement

Features

- Weldable or threaded process fittings
- Linearity +/- 0.25% FSO (BFSL)
- +/- 1% total error band
- I²C interface protocols
- 14 bit I²C output
- Absolute and gage pressure
- Pressure range from 0 to 1 psi to 0 to 1000 psi



NPI-19 I²C Series Specifications

Supply Voltage:

• 2.7V to 5.5V (typ: 3.3V)

Pressure Output:

• 5% to 95% / 10% to 90%

Linearity:

• +/- 0.25% FSO

Total Error:

• +/- 1%

Over Pressure:

• 2X

Burst Pressure:

• 3X

Long Term Stability:

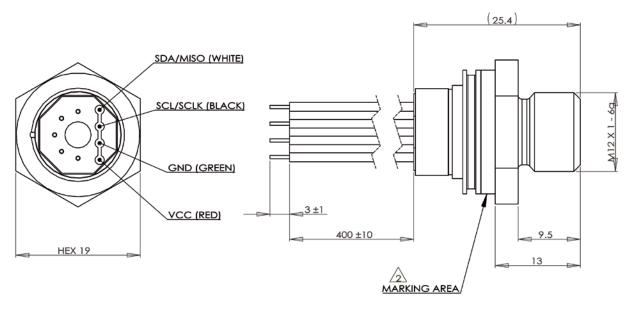
• +/- 0.5% span / year typ.

Operating Temperature:

• -40 to 125°C

Storage Temperature:

• -40 to 125°C



NPI-19 I2C Dimensions

Parameter	Specification
Pressure output	5% to 95%
Interface type	I ² C (Addr 0x28H)
Linearity	+/- 0.25 % FSO
Total error band	+/- 1 % FSO
Supply voltage	3.3V
Pressure range	0 to 50 psi A
Overpressure	100 psi A
Burst pressure	200 psi A
Operating temperature	-40 to 125°C
Storage temperature	-40 to 125°C

NPI-19 I²C Series Specifications

Sensor Output

Parameters	Min.	Тур.	Max.	Units
Zero Pressure Output (10% - 90%)		666		Count Hex
Zero Pressure Output (5% - 95%)		333		Count Hex
Full Scale Pressure Output (10% - 90%)		399A		Count Hex
Full Scale Pressure Output (5% - 95%)		3CCB		Count Hex

Electrical Specifications

POWER UP								
Symbol	Parameter	Limits		Limits		Remark		
		Min	Тур	Max				
T _{STA1}	Start-up Time			1	ms	VDD ramp up to interface communication		
T _{STA2}				2.5	ms	VDD ramp up to analog operation		
T _{WUP1}	Wake-up Time			0.5	ms	Sleep to Active State interface communication		
T _{WUP2}				2	ms	Sleep to Active State analog operation		

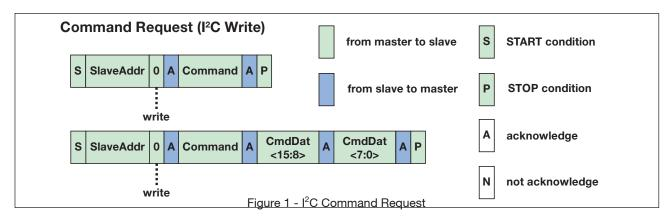
Absolute Maximum Ratings

Symbol	Parameter		Unit		
Symbol Farameter		Min	Тур	Max	Offic
V_{SS}	Voltage Reference	0	-	0	V
$V_{\sf dd}$	Supply Voltage	2.5	3.3	5.5	V
Р	Over Pressure	-	-	20,000	mBar
V_{HBM1}	Electrostatic Discharge Tolerance – Human Body Model	-8	-	8	kV
T _{STOR}	Storage Temperature	-40	-	120	°C

Functional Description

I²C

In I^2C Mode, each command is started as shown in Figure 1. Only the number of bytes that is needed for the command has to be sent. After the execution of a command (busy = 0) the expected data can be read as illustrated in Figure 3, or if no data are returned by the command the next command can be sent. The status can be read at any time as described in Figure 2.



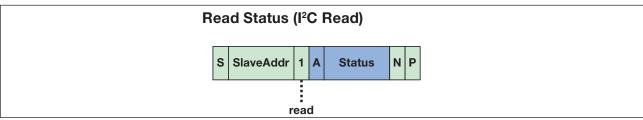
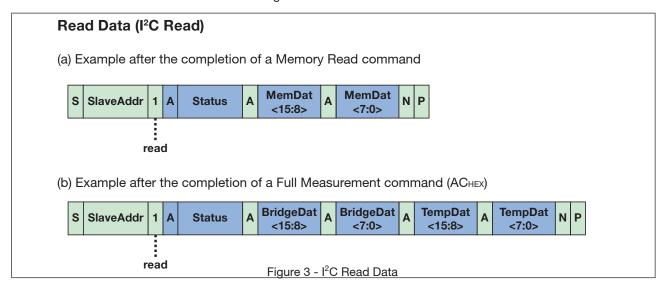


Figure 2 - I²C Read Status



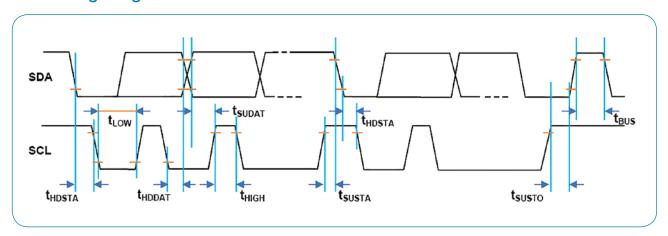
All mandatory I²C-bus protocol features are implemented. Optional features like clock stretching, 10bit slave address, etc., are not supported by the NPA 201's interface.

In I2C-High Speed Mode, a command consists of a fixed length of three bytes.

I²C Parameters

Parameter	Symbol	Min.	Тур.	Max.	Units
SCL clock frequency	f _{FCL}	100		400	kHz
Start condition hold time relative to SCL edge	t _{HDSTA}	0.1			μS
Minimum SCL clock low width 1)	t _{LOW}	0.6			μS
Minimum SCL clock high width 1)	t _{HIGH}	0.6			μS
Start condition setup time relative to SCL edge	t _{susta}	0.1			μS
Data hold time on SDA relative to SCL edge	t _{HDDAT}	0			μS
Data setup time on SDA relative to SCL edge	t _{sudat}	0.1			μS
Stop condition setup time on SCL	t _{susto}	0.1			μS
Bus free time between stop condition and start condition	t _{BUS}	2			μS
1) Combined low and high widths must equal or exceed minimum SCLK period.					

I²C Timing Diagram




Warranty

Amphenol Advanced Sensors warrants its products against defects in material and workmanship for 12 months from the date of shipment. Products not subjected to misuse will be repaired or replaced. Amphenol Advanced Sensors reserves the right to make changes without further notice to any products herein. Amphenol Advanced Sensors makes no warranty, representation or guarantee regarding the suitability of its products for any particular application, nor does Amphenol Advanced Sensors assume any liability arising out of the application or use of any product or circuit and specifically disclaims and all liability without limitation consequential or incidental damages. The foregoing warranties are exclusive and in lieu of all other warranties, whether written, oral, implied or statutory. No implied statutory warranty of merchantability or fitness for particular purpose shall apply.

NPI-19 I²C Series Ordering Information

NPI-19 NovaSensor Digital Pressure Sensor



Note: page counts have to be divisible by 4, so this doc has to be either 4 pages or 8.



www.amphenol-sensors.com

© 2018 Amphenol Corporation. All Rights Reserved. Specifications are subject to change without notice. Other company names and product names used in this document are the registered trademarks or trademarks of their respective owners.